

Logo Main version





Logo Without descriptor





Logo With partners





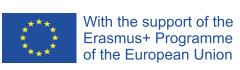






























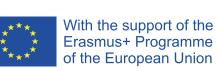


























Logo

Logo colors and background colors

01 / WHITE BACKGROUND









02 / MAIN BACKGROUND







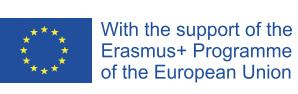


03 / SUPPORT BACKGROUND









04 / DIFFERENT BACKGROUNDS












Logo Security field



Logo Invalid versions



01 / DIFFERENT COLOR



02 / OTHER PROPORTIONS

- 0 0 0
- 0 0 0
- 0 0 0
- OOOCOLORS.
- 0 0 0
- 0 0 0
- oooPATTERN.

FONTS.

- 0 0 0
- 0 0 0

Colors, fonts, pattern.

Colors

MAIN COLOR

R 0 G 146 B 252 C 72 M 38 Y 0 K 0 DARK GRAY + LIGHT GRAY + BLACK

R 54 G 54 B 54 C 69 M 63 Y 62 K 56 **PURE WHITE**

R 255 G 255 B 255 C 0 M 0 Y 0 K 0

SUPPORT

R 45 G 39 B 108 C 99 M 100 Y 27 K 14 Colors, fonts, pattern.

Fonts

Main

Arson Pro

O REGULAR

IBRAIN is created to develop a new Study programme in the field of Brain and Cognitive Sciences

O MEDIUM

IBRAIN is created to develop a new Study programme in the field of Brain and Cognitive Sciences

O BOLD

IBRAIN is created to develop a new Study programme in the field of Brain and Cognitive Sciences

Addintional

Calibri

REGULAR


IBRAIN is created to develop a new Study programme in the field of Brain and Cognitive Sciences

O BOLD


IBRAIN is created to develop a new Study programme in the field of Brain and Cognitive Sciences

Colors, fonts, pattern.

Pattern



CORPORATE



Business card



Dr. Boris Gutkin

ENS Coordinator

www.ibrainproject.eu

8 985 316 91 31 boris.gutkin@gmail.com






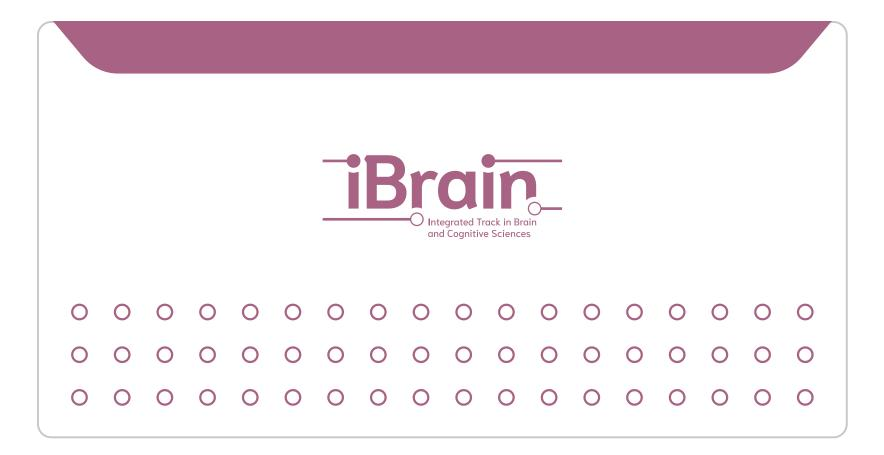
Blank





Envelope







Email signature



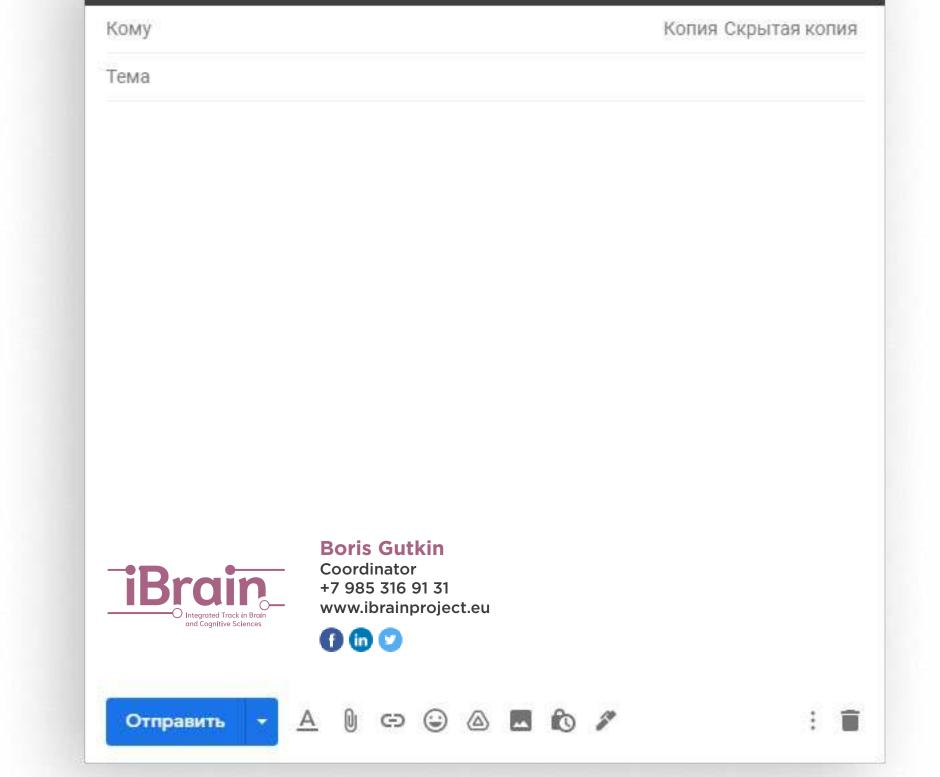
Boris Gutkin

Coordinator +7 985 316 91 31 www.ibrainproject.eu










Новое сообщение

Bage







Desktop






Zoom virtual background








SOUVENIR

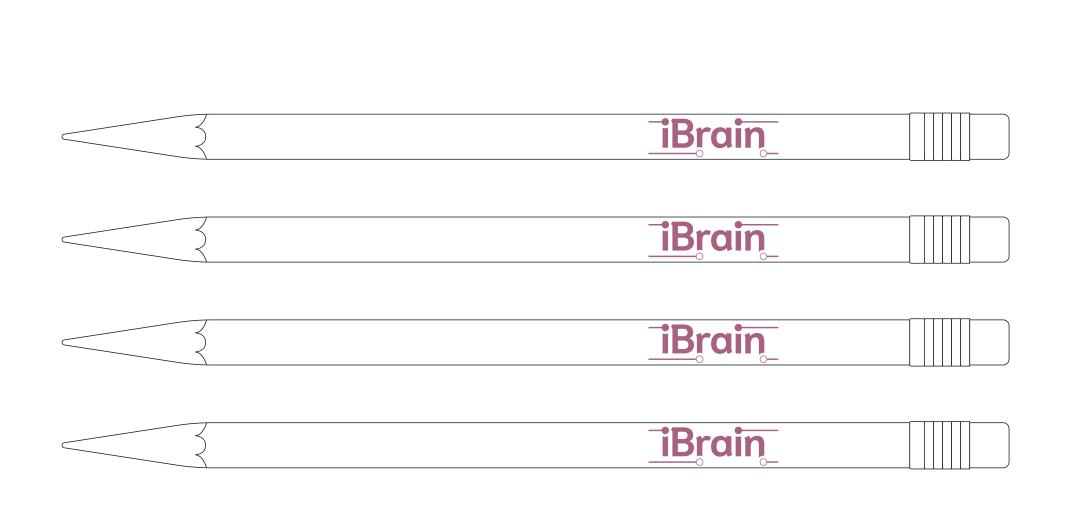
Pen





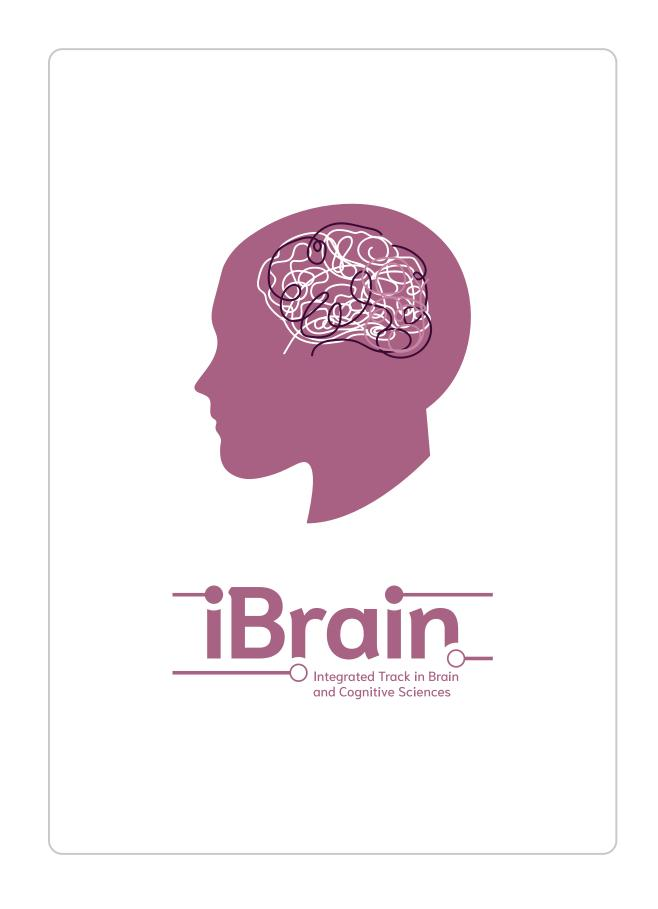
iBrain. Integrated Track in Brain and Cognitive Sciences


Pen





Notepad





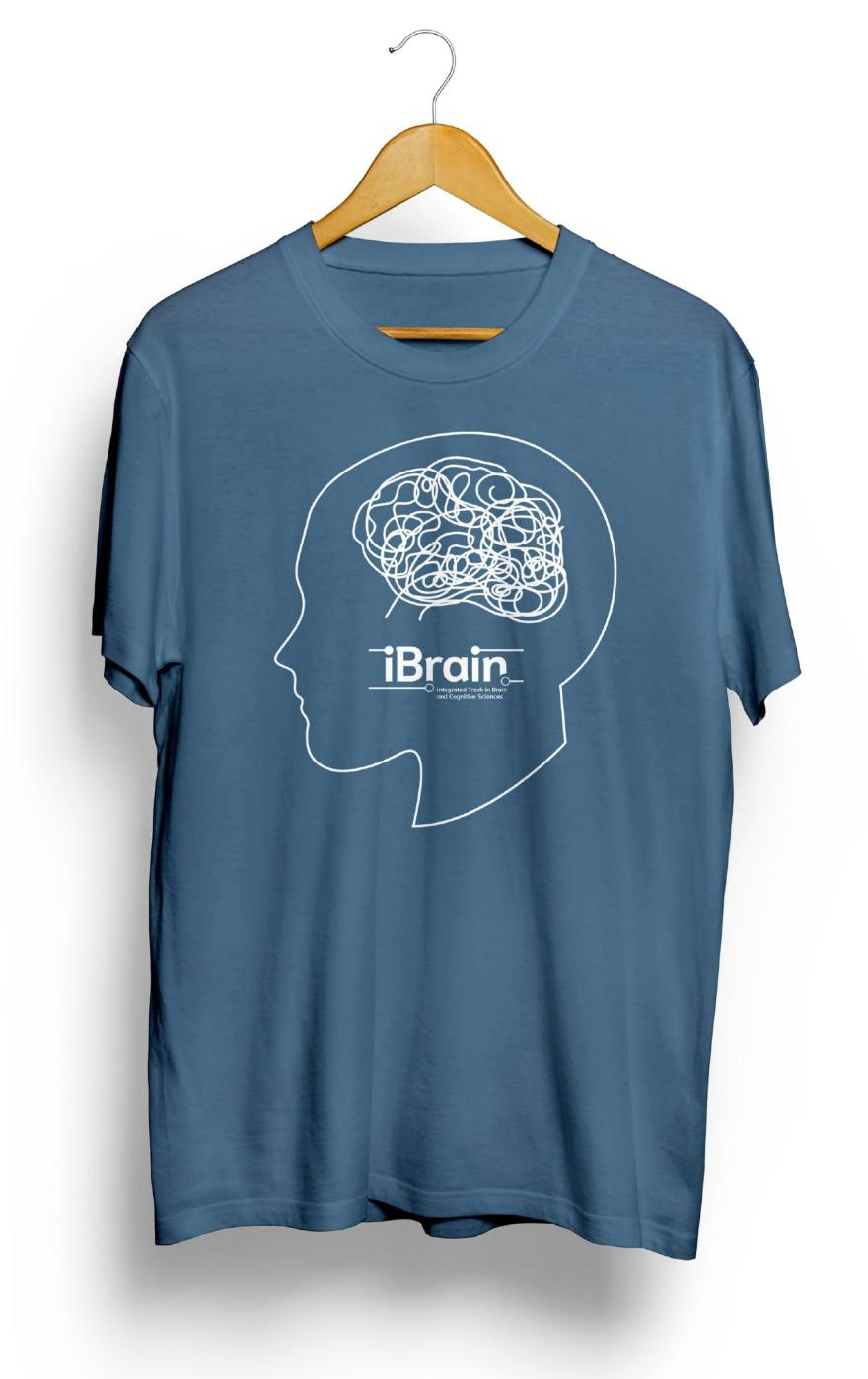
Souvenir Bag





Souvenir T-shirt





iBrain. Integrated Track in Brain and Cognitive Sciences

Hoodie





- 0 0 0
- 0 0 0
- 0000
- 000CONSTRUCTIONS
- 0 0 0
- 0000
- 0 0 0
- 0 0 0
- 0 0 0


Constructions Roll-up





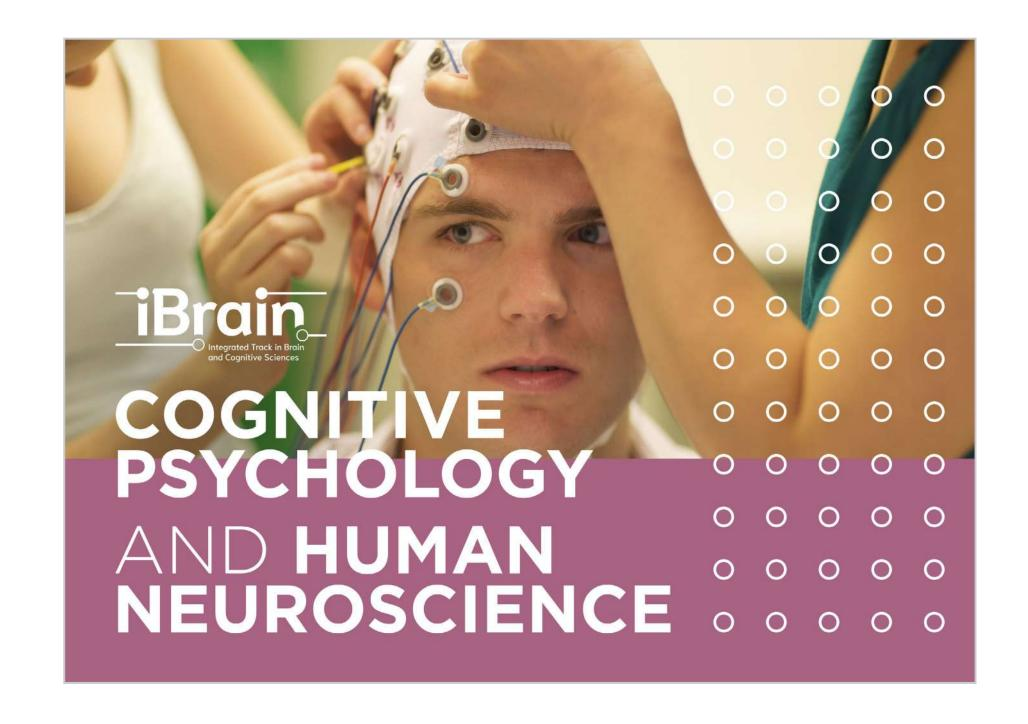
Constructions

Press wall



Constructions


A4 Poster





Constructions


Pointers






iBrain. Integrated Track in Brain and Cognitive Sciences

POLYGRAPHY



Polygraphy A4 Booklet





iBrain. Integrated Track in Brain and Cognitive Sciences

Polygraphy

Leaflet





Polygraphy

Leaflet



About the Project

IBRAIN is planned as the academic network of leading HEIs in neuroscience and behavioural sciences with the particular focus on cognitive, neuroimaging and aeromodelling applications aiming at building up Master's-Doctoral tracks to increase the effectiveness of three-level education in RF and India. Tracks to increase the effectiveness of three-level education in RF and india. Partner HEIs will develop Master's-Doctoral tracks in Cognitive Sciences (HSS, SPbSU, and UH) and enhance the doctoral curriculum by cognitive psychology and neuroscience in IHNA and BITS, correspondingly. The process of upgrading the curriculum will be sustained by participating in the leading EU experts in Cognitive Neurotechnologies such as ENS, AU, and NU.

will be clustered around the following core themes uniting brain and cogni-

1. Cognitive Psychology and Human Neuroscience

2. Computational models in Cognitive Sciences

3. Neuroscience approaches in Cognitive Sciences.

Advanced courses, practical placements, summer schools, research seminars, trainings, and guest lectures will be organised by world-leading specialists to reflect the best level of training for academic and research staff. It will not only help obtain up-to-date knowledge and develop superior professional skills, but also will allow a better understanding of how fundamental and applied research is organised. The IBRAIN will also foster RF R&D in Neuroscience & Technologies, which recently appeared in the focus of one of the RF strategic initiatives called NeuroNet. While India Partners will gain from increased integrational cooperation in Social and Rehavioural Sciences that will improve ternational cooperation in Social and Behavioural Sciences, that will improve competitiveness and attractiveness of Master's and PhD programmes in Social and Behavioural Sciences in India.

The Consortium members will organise clusters of expertise relevant to each of the five Modules in such a way that each cluster will be responsible for monitoring and updating courses within their field of science. The universities will join their academic resources in order to:

1. Choose the best lecturers/experts

2. Develop and approve a course/training/hands-on training content

3. Annotate and support the course database

4) Test the course in a cohort of MS and PhD students.

During the IBRAIN implementation, in addition to the advanced courses, other teaching and study activities such as laboratory placements in EU and PC universities, research seminars, summer schools, guest lectures will be offered. With a strong focus on research methodologies and access to cut-ting-edge techniques in research laboratories of consortium members, the IBRAIN will train the PC teaching staff on one hand, while helping PCs students to get the highest qualifications and skills.



Dr. Boris Gutkin

Boris Gutkin, PhD, HDR is the coordinator of the iBrain project. He is a Director of Research at the Centre National pour la Recherche Scientifique (CNRS) France. He heads the Group for Neural Theory t the Ecole Normale Superieure, Paris where he is iso a principle investigator at the Laboratory for Cog-itive a nd Computational Neuroscience (LNC2). oris Gutkin has also been named a Leading Rearch Fellow and an invited professor at the Higher

School of Economics in Moscow, where he leads the theoretical neuroscience team at the Institute for Cognitive Neuroscience. Boris Gutkin has teaching expertise in computational neuroscience and mathematical models of neural circuits. For publications see: https://cognition.ens.fr/en/publication/636/boris-gutkin



Dr. Moiseeva Viktoria

Field of studies: EEG, ERP, saccadic eye movements, attention, brain asymmetry, cognitive processesMethods: electroencephalography (EEG, rocessesMethods: electroencephalography (EEG, RP)Education: 1991-1996 M.V. Lomonosov Moscow tate University, Major: Physiology1996-2002 Ph.D. in hysiology, M.V. Lomonosov Moscow State University, iological faculty, department of Highernervous ctivity, Thesis supervisor Dr. Maria V. lavutskayaPositions:2002 - present time, Senior cientist, M.V. Lomonosov Moscow State University, arvous Activity/2014 - present time, Senior Scientist

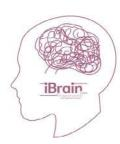
department of Higher nervous Activity2014 - present time, Senior Scientist, project of the Center for Cognition & Decision Making, Higher School of Economics Deputy Director, Senior Research Fellow:Institute of Cognitive Neuroscience / Centre for Cognition & Decision Making Senior Research Fellow:Institute of Cognitive Neuroscience / International Laboratory of Social



Dr. Yury Shtyrov

Coordinator in AU

ofessor Yury Shtyrov is a PI and the Head of MEG Professor Yury Shtyrov is a PI and the Head of MEC and EEG research at the Department or Clinical Medicine, Aarhus University, Denmark. His background is in neurophysiology, with a specialisation in cognitive neuroscience and human psychophysiology. His research has been focused on using multiple non-invasive neuroimaging techniques (EEG, MEG, (f)MRI, TMS, tDCS) to delineate high cognitive functions of the human brain such as language, attention, learning/memory and interactions between them.





What is Lorem Ipsum?

Lorem Ipsum is simply dummy text of the printing and typesetting industry.

Lorem Ipsum is simply dummy text of the printing and typesetting industry. Lorem Ipsum has been the industry's standard dummy text ever since the 1500s, when an unknown printer took a galley of type and scrambled it to make a type specimen book. It has survived not only five centuries, but also the leap into electronic typesetting, remaining essentially unchanged. It was popularised in the 1960s with the release of Letraset sheets containing Lorem losum passages, and more recently with desktop publishing software like Aldus PageMaker including versions of Lorem Ipsum.



Why do we use it?

It is a long established fact that a reader will be distracted by the readable It is a long established fact that a reader will be distracted by the readable content of a page when looking at its layout. The point of using Lorem Ipsum is that it has a more-or-less normal distribution of letters, as opposed to using 'Content here', content here', making it look like readable English. Many desktop publishing packages and web page editors now use Lorem Ipsum as their default model text, and a search for 'lorem ipsum' will uncover many web sites still in their infancy. Various versions have evolved over the years, sometimes by accident, sometimes on purpose (injected humour and the like).


There are many variations of passages of Lorem Ipsum available, but the majority have suffered alteration in some form, by injected humour, or randomised words which don't look even slightly believable. If you are going to use a passage of Lorem Ipsum, you need to be sure there isn't anything embarrassing hidden in the middle of text. All the Lorem Ipsum generators on the Internet tend to repeat predefined chunks as necessary, making this the

the Internet tend to repeat predefined chunks as necessary, making this the first true generator on the Internet. It uses a dictionary of over 200 Latin words, combined with a handful of model sentence structures, to generate Lorem Ipsum which looks reasonable. The generated Lorem Ipsum is therefore always free from repetition, injected humour, or non-characteristic words

Contrary to popular belief, Lorem Ipsum is not simply random text. It has roots in a piece of classical Latin literature from 45 BC, making it over 2000 years old. Richard McClintock, a Latin professor at Hampden-Sydney College in Virginia, looked up one of the more obscure Latin words, consectetur, from a Lorem Ipsum passage, and going through the cites of the word in classical literature, discovered the undoubtable source. Lorem Ipsum comes from sections 1.10.32 and 1.10.33 of "de Finibus Bonorum et Malorum" (The Extremes of Good and Evil) by Cicero, written in 45 BC. This book is a treatise on the theory of ethics, very popular during the Renaissance. The first line of Loren Ipsum, "Loren ipsum dolor sit amet..", comes from a line in section 1.10.32.

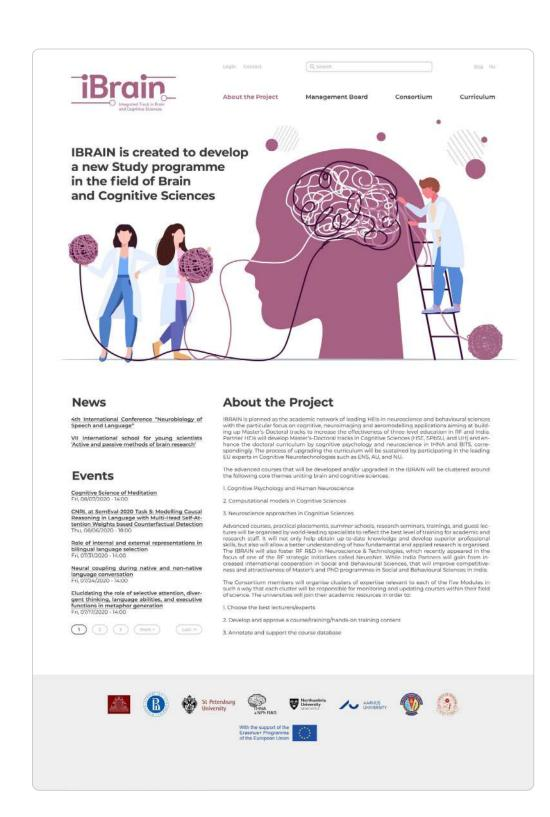
The standard chunk of Lorem Ipsum used since the 1500s is reproduced below for those interested. Sections 1:10.32 and 1:10:33 from "de Finibus Bono-rum et Malorum" by Cicero are also reproduced in their exact original form, accompanied by English versions from the 1914 translation by H. Rackham.



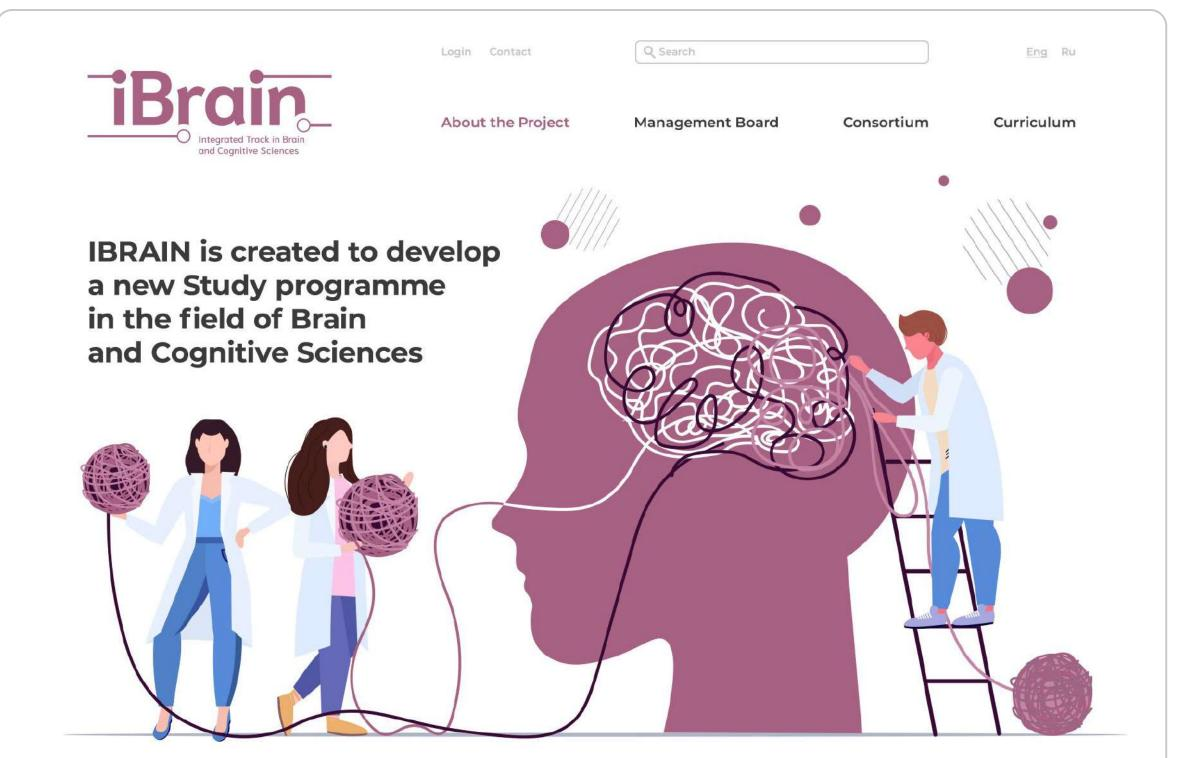


WEBSITE

Website About the project



iBrain. Integrated Track in Brain and Cognitive Sciences



News

4th International Conference "Neurobiology of Speech and Language"

VII International school for young scientists 'Active and passive methods of brain research'

Events

Fri, 07/24/2020 - 14:00

Cognitive Science of Meditation Fri, 08/07/2020 - 14:00

CNRL at SemEval-2020 Task 5: Modelling Causal Reasoning in Language with Multi-Head Self-Attention Weights based Counterfactual Detection Thu, 08/06/2020 - 18:00

Role of internal and external representations in bilingual language selection
Fri, 07/31/2020 - 14:00

Neural coupling during native and non-native language conversation

Elucidating the role of selective attention, diver-

About the Project

IBRAIN is planned as the academic network of leading HEIs in neuroscience and behavioural sciences with the particular focus on cognitive, neuroimaging and aeromodelling applications aiming at building up Master's-Doctoral tracks to increase the effectiveness of three-level education in RF and India. Partner HEIs will develop Master's-Doctoral tracks in Cognitive Sciences (HSE, SPbSU, and UH) and enhance the doctoral curriculum by cognitive psychology and neuroscience in IHNA and BITS, correspondingly. The process of upgrading the curriculum will be sustained by participating in the leading EU experts in Cognitive Neurotechnologies such as ENS, AU, and NU.

The advanced courses that will be developed and/or upgraded in the IBRAIN will be clustered around the following core themes uniting brain and cognitive sciences:

- 1. Cognitive Psychology and Human Neuroscience
- 2. Computational models in Cognitive Sciences
- 3. Neuroscience approaches in Cognitive Sciences.


Advanced courses, practical placements, summer schools, research seminars, trainings, and guest lectures will be organised by world-leading specialists to reflect the best level of training for academic and research staff. It will not only help obtain up-to-date knowledge and develop superior professional skills, but also will allow a better understanding of how fundamental and applied research is organised. The IBRAIN will also foster RF R&D in Neuroscience & Technologies, which recently appeared in the focus of one of the RF strategic initiatives called NeuroNet. While India Partners will gain from increased international cooperation in Social and Behavioural Sciences, that will improve competitiveness and attractiveness of Master's and PhD programmes in Social and Behavioural Sciences in India.

The Consortium members will organise clusters of expertise relevant to each of the five Modules in such a way that each cluster will be responsible for monitoring and updating courses within their field of science. The universities will join their academic resources in order to:

2021

Website

Management Board



iBrain. Integrated Track in Brain and Cognitive Sciences

Login Contact

Q Search

Eng Ru



About the Project

Management Board

Consortium

Curriculum



Dr. Boris Gutkin

ENS Coordinator

Boris Gutkin, PhD, HDR is the coordinator of the iBrain project. He is a Director of Research at the Centre National pour la Recherche Scientifique (CNRS) France. He heads the Group for Neural Theory at the Ecole Normale Superieure, Paris where he is also a principle investigator at the Laboratory for Cognitive and Computational Neuroscience (LNC2). Boris Gutkin has also been named a Leading Research Fellow and an invited professor at the Higher School of Economics in Moscow, where he leads the theoretical neuroscience team at the Institute for Cognitive Neuroscience. Boris Gutkin has teaching expertise in computational neuroscience and mathematical models of neural circuits. For publications see: https://cognition.ens.fr/en/publication/636/boris-gutkin



Dr. Boris Gutkin

Coordinator

Boris Gutkin, PhD, HDR is the coordinator of the iBrain project. He is a Director of Research at the Centre National pour la Recherche Scientifique (CNRS) France. He heads the Group for Neural Theory at the Ecole Normale Superieure, Paris where he is also a principle investigator at the Laboratory for Cognitive and Computational Neuroscience (LNC2). Boris Gutkin has also been named a Leading Research Fellow and an invited professor at the Higher School of Economics in Moscow, where he leads the theoretical neuroscience team at the Institute for Cognitive Neuroscience.



Dr. Moiseeva Viktoria

Project manager in the RF

Field of studies: EEG, ERP, saccadic eye movements, attention, brain asymmetry, cognitive processesMethods: electroencephalography (EEG, ERP)Education: 1991-1996 M.V. Lomonosov Moscow State University, Major: Physiology1996-2002 Ph.D. in physiology, M.V. Lomonosov Moscow State University, Biological faculty, department of Highernervous Activity, Thesis supervisor Dr. Maria V. SlavutskayaPositions:2002 - present time, Senior Scientist, M.V. Lomonosov Moscow State University, Biological faculty, department of Higher nervous Activity 2014 present time, Senior Scientist, project of the Center for Cognition & Decision Making, Higher School of Econom-



Dr. Anna Shestakova

coordinator in HSE

Anna Shestakova is a Director of the Centre for Cognition & Decision Making. Anna Shestakova will serve as the coordinator for the project.

Dr. Shestakova has ample project management experience: she was a member of the programme board and local coordinating scientist of SPbSU of TEMPUS network BioN from 2010 to 2013 (Postgraduate Training Network in Biotechnology of Neurosciences (BioN). Dr. Shestakova has been the director of the Centre for Cognition & Decision Making since 2013, adding up to experience in managing research unit numbering over 30 members. For more details see: https://www.hse.ru/en/org/persons/96086247



Dr. Evgeny Blagovechtchenski

SPbSU Coordinator in SPbSU

Senior researcher in Laboratory of Behaviour Neurodinamics, Saint-Petersburg State University

Evgeny Blagovechtchenksy, PhD, worked in the University of Goeteborg, Sweden in 1996-2003, and in Dalhousie University, Halifax, Canada in 2004-2008.

Cognitive neuroscience, motor control, functional brain mapping, brain neurodynamics.



Dr. Olga Martynova

Coordinator in IHNA

Dr. Olga Martynova, Ph.D., Deputy Director for Science in IHNA, is in charge of the development of the IHNA international partnerships with foreign HEIs and Research Institutions. Dr. Martynova acted as the coordinator for RF Partners of the BioN Tempus project. For 2013-2015 she was an academic director of doctoral school in psychology in HSE. Teaching expertise in EEG and fMRI methods to study brain functions. For publications see: http://www.ihna.ru/employees/detail.php?SECTION_ID=182&ELE-MENT_ID=2664



Dr. Yury Shtyrov

Coordinator in AU

between them.

Professor Yury Shtyrov is a PI and the Head of MEG and EEG research at the Department or Clinical Medicine, Aarhus University, Denmark. His background is in neurophysiology, with a specialisation in cognitive neuroscience and human psychophysiology. His research has been focused on using multiple non-invasive neuroimaging techniques (EEG, MEG, (f)MRI, TMS, tDCS) to delineate high cognitive functions of the human brain such as language, attention, learning/memory and interactions